

Suntechled Shenzhen Suntech Co.,Ltd

UVC LED Strip



Specification

Item No.:	STSN-30UVC3535-24v
Light Source:	UVC LED chip
Input Voltage:	DC20v~28v
Power Consumption:	9.6W/m
Wavelength:	265~278nm
Dimensions:	1000mm*10mm
Beam angle:	120 degree
Radiant Flux	150mw/m

Product Detail Description

- 1) 30 pcs UVC LED chip Per meter;
- 2) Good stability, CE & RoHS approved;
- 3) Flexible PCB 3oz thickness;
- 4) Genuine 3M tape or good heat dissipation function blue tape;
- 5) DC20v~28v input, safe installation

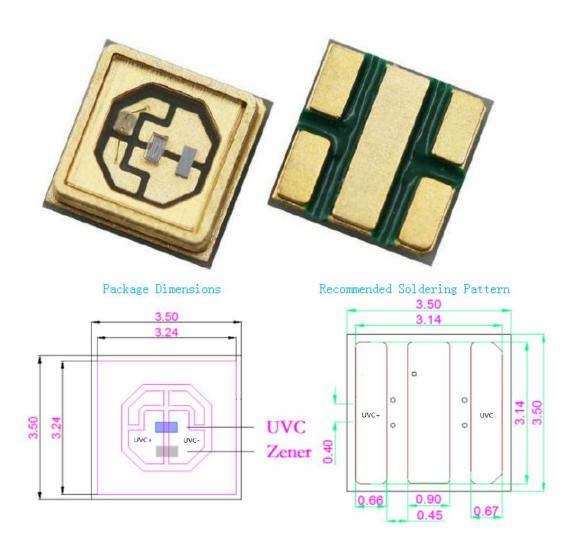
www.suntechleds.com sales@suntechleds.com

UVC LED Strip size:

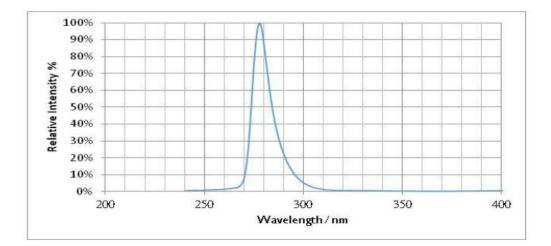
Unit: mm

-	-											-1	000.0	(3	OLED														-
10.0	-33,5	5-	33,55																										
E	<u>ì (</u>		٢	Q.	٢	Q	۵	Q	٢	Q	٢	0	1	\$	i	1	i	Q.	1	Q.	(Q	٢	Q.	\$	1	i	1	C

UVC LED chip information



■ Relative Spectral Distribution vs. Wavelength at 25°C, I_F=30mA



UVC LED strip radiation information

UVC-LED Module parameters									
	Item	Value	Unit						
UVC LED	Irradiation	150	mW						
UVC LED	Beam angle φ	120	0						
Parameters	Irradiation distance	8	ст						
	Irradiation area diameter	27.71	cm						
	Optical power density	43.86	µW/cm2						

	UVC Module Irradiation Area									
	Number of UVC in horizontal direction	30	pcs							
	Number of lamp beads in vertical direction	0	pcs							
	Horizontal distance of UVC chips	3.3	cm							
Input	Vertical distance of UVC chips	0	cm							
	Beam angle of UVC LED	120	0							
	Irradiation distance	8	cm							
Output	Horizontal length of irradiation area	123.41	cm							
Output	Vertical length of irradiation area	27.71	cm							

www.suntechleds.com sales@suntechleds.com

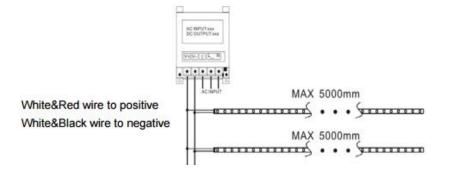
UVC-LED Module parameters								
Distance (cm) Optical power density (µW/cm2)								
1	437.32							
2.5	165.97							
5	76.63							
7.5	47.45							
10	33.22							

Application:

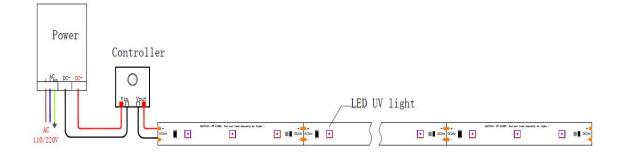
- 1. Surface Sterilization
- 2. Water purification
- 3. Air purification



Wire Connection,



www.suntechleds.com sales@suntechleds.com



Attention!

1. Pay special attention: UV lamps, please do not look directly at the light source with the naked eye! Test please wear special goggles!

2. Please read the product instructions carefully before the product is installed and used;

3. The power output must be DC20v~28v;

4. The product is lightly put, to avoid damage to the product, please hand over to professionals to install and repair, maintenance;

5. Please understand the label tips on the lamp packaging when wiring;

6. When wiring must cut off the external power supply, to prevent people from touching or damage the lamp, the product must be installed after the installation before powering;

7. When using external power cords outdoors, it is necessary to take measures to waterproof and leak water;

8. It is forbidden to press the surface of the LED;

9. The use of any acidic or alkaline adhesive type of glue is prohibited from contact with this product.